

TransTrap™ - Monitoring Insects Activities in Shipping Containers

Alpha Scents, Inc.


Darek Czokajlo

www.alphascents.com

Place your return address label and fill all necessary info on the left side



Remove release paper from both velcro tape mounts



Place trap on bottom of container door, open the trap lid and adhere it to the wall or partially on the wall and on the floor.





Remove protective paper from trap surface and install two AA batteries



For crawling insects take extra liner (included), crease 1" to 90° angle on the side, remove protective paper on both sides and place on trap as shown on picture.







Adhere bottom of "walking platform" to the container floor.



Close the container door. Trap is activated and ready to use.



After transit when someone opens the container, he or she should fold in "walking platform", close the trap, remove from the door and ship it to the address on the box for identification of captured insects.



Examples of trap captures



